Al-Farabi Kazakh National University Higher School of Medicine Department of Fundamental Medicine

Personalized medicine (the future of medicine)

Lecturer and creator: PhD Pinsky Ilya Vladimirovich

LEARNING OUTCOMES As a result of the lesson you will be able to:

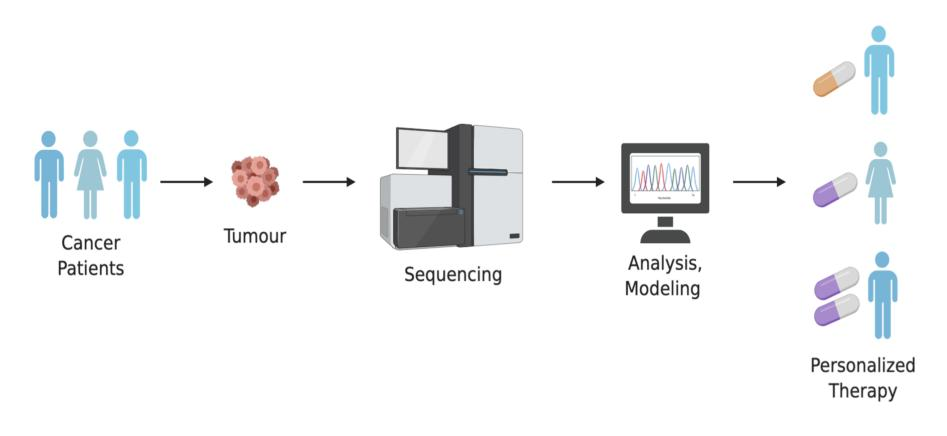
- 1. Give the definition to the terms "personalized medicine", "gene therapy", "target delivery", "nanoparticles", "nanotechnology".
- 2. Explain how the Omics technologies can be used for individual diagnostics, treatment and profilactics of human diseases?
- 3. Analyze the modern and future methods of biomedicine used for treatment of human diseases (nanotechnology, biocompatible polymers, artificial tissues and organs, using the stem cells, radiation oncology and etc.). What are their dangers and perspectives?
- 4. Characterize the methods of gene therapy "*ex vivo*" and "*in vivo*", give the specific examples.
- 5. Analyze the perspectives and dangers of human genome editing, its bioethical consequences.

Definitions

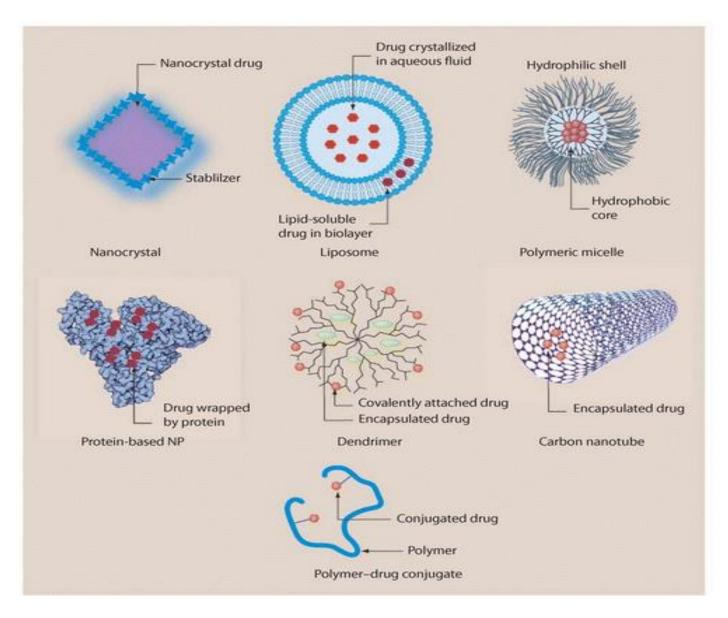
Personalized medicine, also referred to as **precision medicine**, is a medical model that separates people into different groups—with medical decisions, practices, interventions and/or products being tailored to the individual patient based on their predicted response or risk of disease.[1] The terms **«personalized medicine, precision medicine, stratified medicine and P4 medicine»** are used interchangeably to describe this concept[1][2] though some authors and organisations use these expressions separately to indicate particular nuances.[2]

While the tailoring of treatment to patients dates back at least to the time of **Hippocrates**,[3] the term has risen in usage in recent years given the growth of new diagnostic and informatics approaches that provide understanding of the molecular basis of disease, particularly genomics. This provides a clear evidence base on which to stratify (group) related patients.[1][4][5]

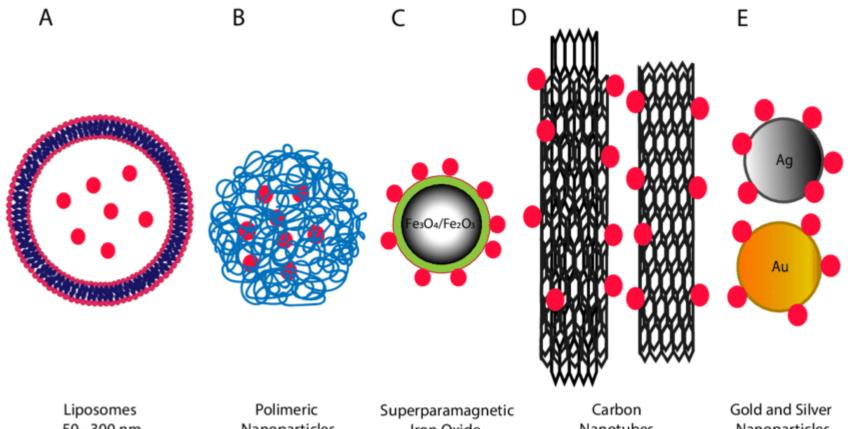
Among 14 Grand Challenges for Engineering, initiative sponsored by National Academy of Engineering (NAE), personalized medicine has been identified as a key and prospective approach to "**achieve optimal individual health decisions**", therefore overcoming the challenge of "Engineer better medicines".[6][7]



https://en.wikipedia.org/wiki/Personalized_medicine#/media/File:Personalized _Cancer_Therapy.png



nanoparticles as a drug delivery system futuremedicine.com



50 - 300 nm

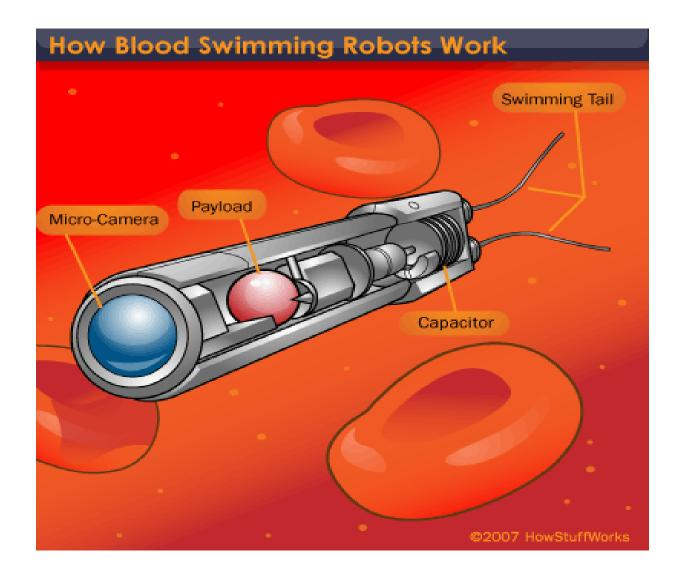
Nanoparticles up to 100 nm

Iron Oxide Nanoparticles 10 - 250 nm

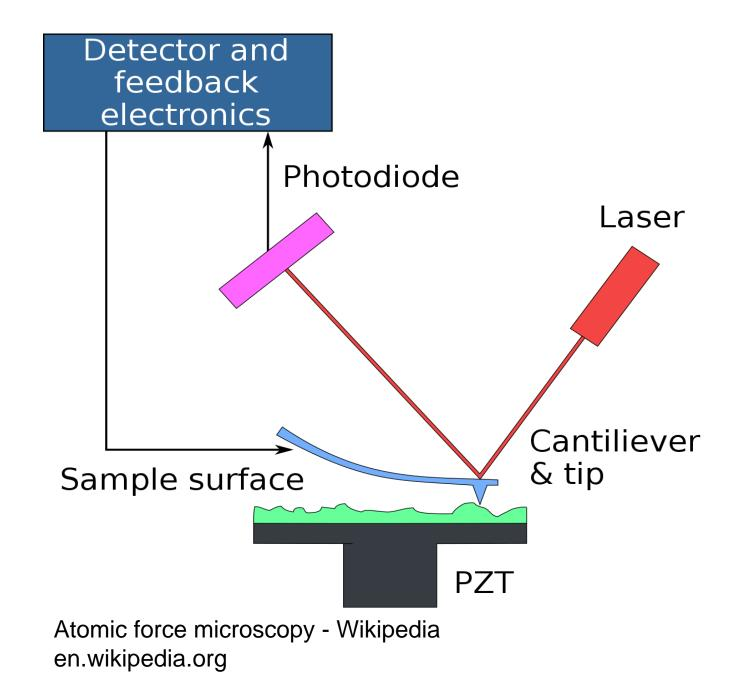
Nanotubes 1 - 10 nm dimention


Nanoparticles 1 - 150 nm

nanoparticle drug delivery systems researchgate.net



Nanobots | Metallurgy for Dummies metallurgyfordummies.com

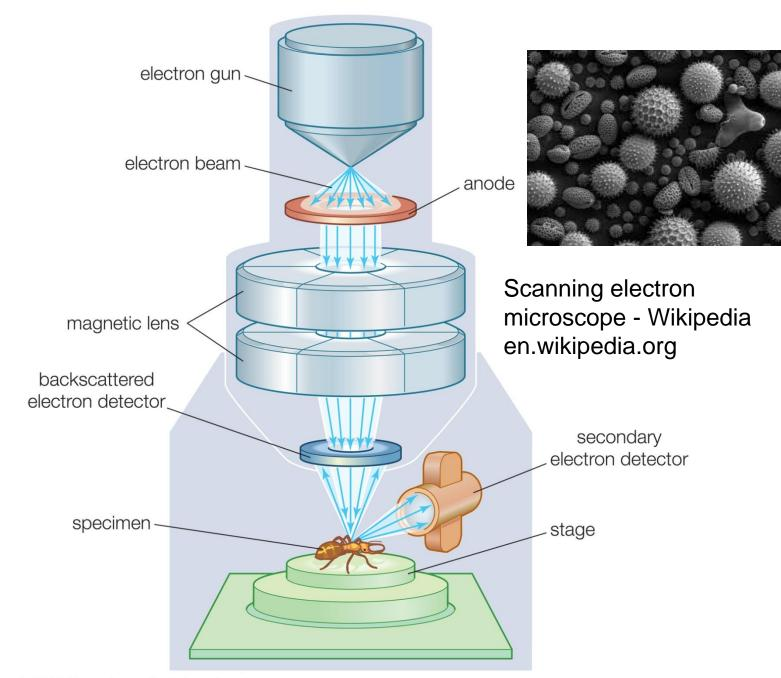




 $\begin{array}{c} & & & & \\ & & & & \\ & & & \\ & & & \\ & & & \\ & & & \\ & & & \\ & & & \\ & & & \\ & &$

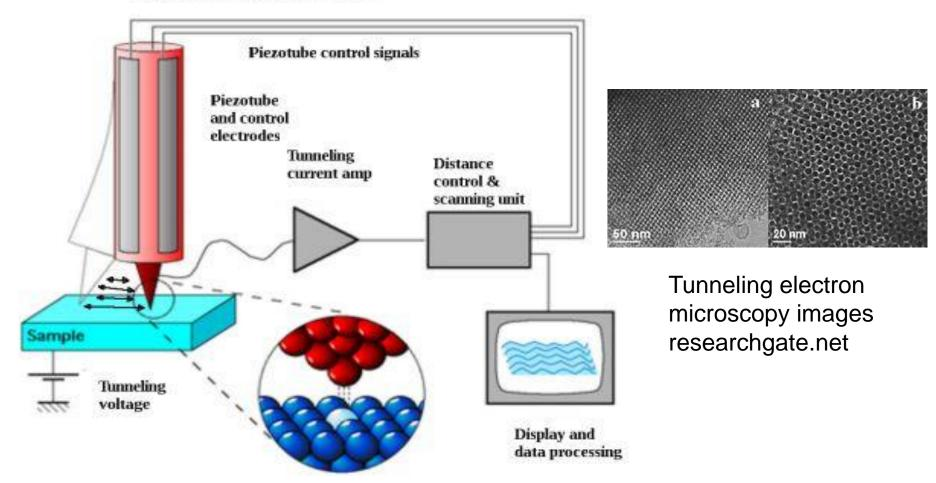
Three-dimensional atomicforce image of the surface researchgate.net

Atomic Force Microscope iitk.ac.in



^{© 2012} Encyclopædia Britannica, Inc.

Typical STM schematic

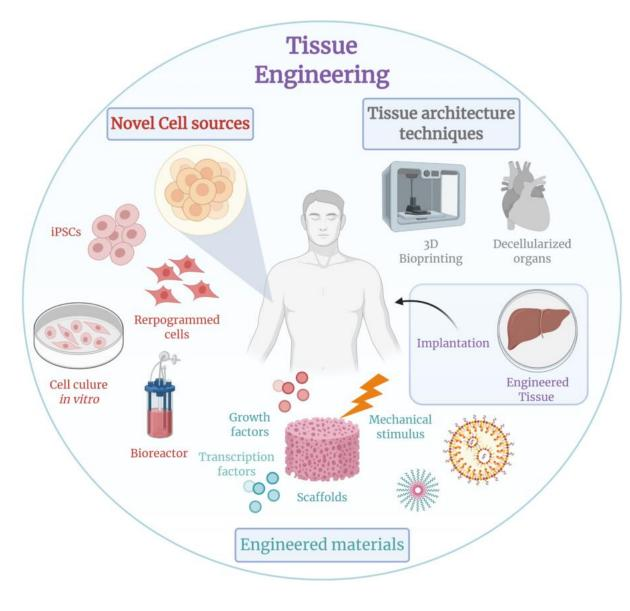


Scanning tunneling microscope testandmeasurementtips.com

Examples & applications of some polymers

Name of polymer	Typical applications
Polyvinylchloride (PVC)	Blood tubing, as blood bags.
Polytetrafluoroethylene (PTFE)	Tubing, endoscopes, cannulas, catheter linings, Synthetic blood vessels, Surgical sutures.
Polyethersulfone (PES)	Tubing, catheters
Polyethylene (PE)	Orthopedic sutures, artificial tendons
Polyetheretherketone (PEEK)	Dentistry products, rigid tubing
Polysulfone (PS)	Surgical and medical devices, clamps, artificial Heart components, heart valves
Polypropylene (PP)	Heart valves

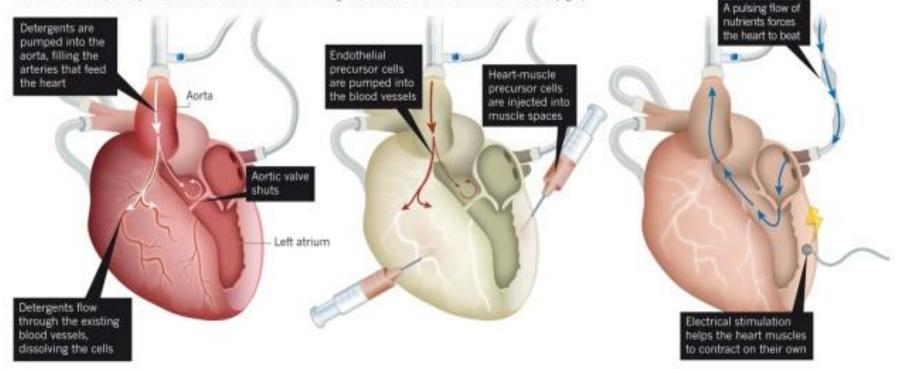
Biocompatible Polymers slideshare.net



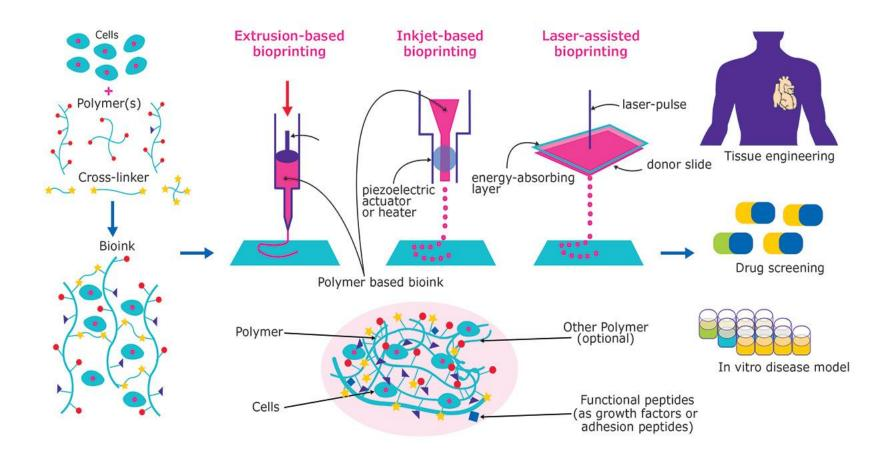
Tissue engineering - Wikipedia en.wikipedia.org

CUSTOMIZED ORGANS

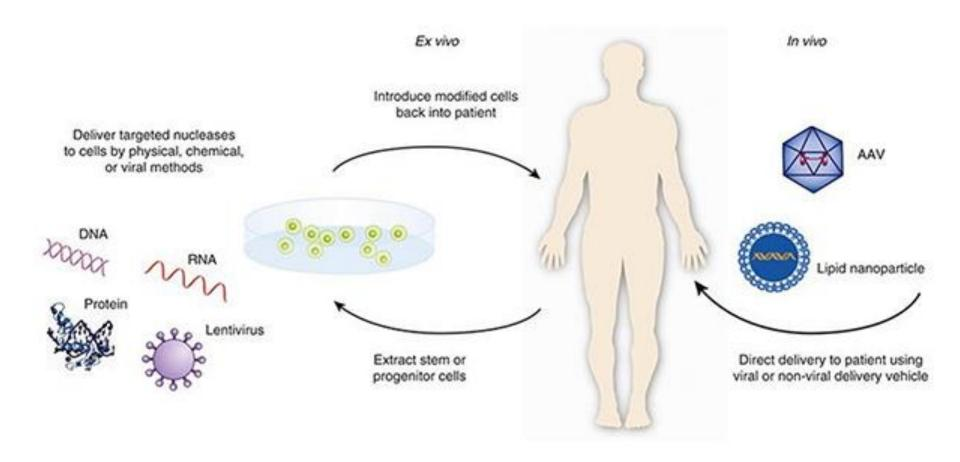
To construct a new heart, researchers first remove all cells from a donor organ (left), leaving a protein scaffold. That is seeded with cells (centre), which mature under the influence of growth factors and mechanical stimulation (right).



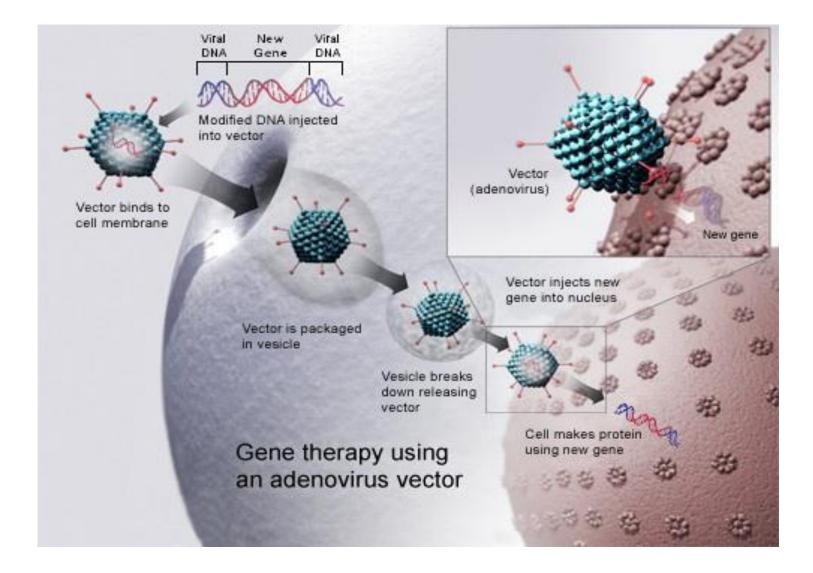
Tissue engineering: How to build a heart nature.com



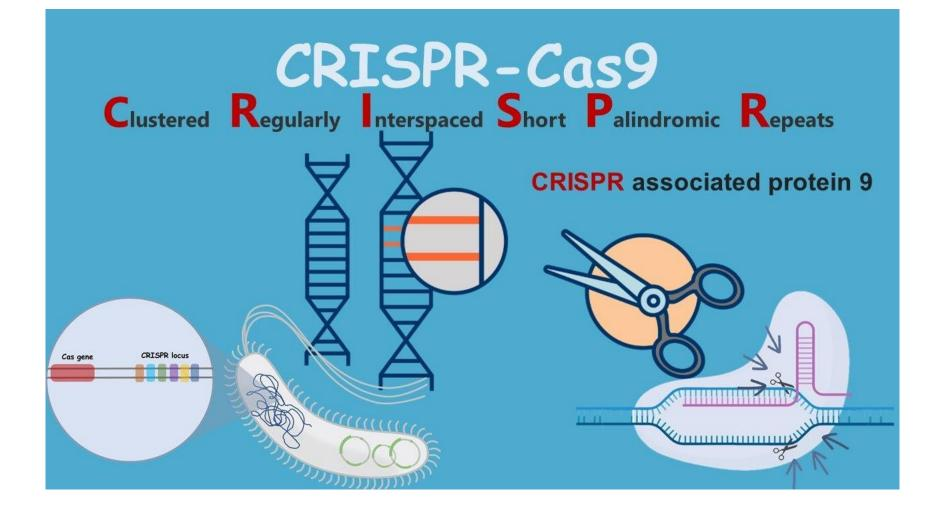
3D Bioprinting: Bioink Selection Guide sigmaaldrich.com



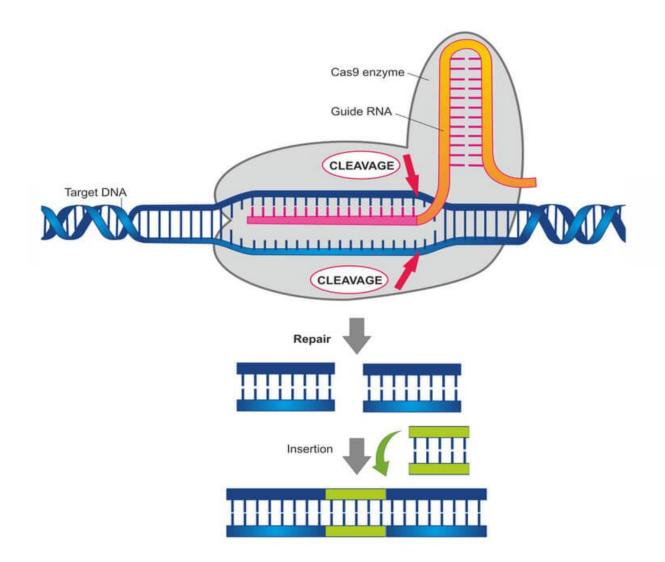
What is Gene Therapy? | FDA fda.gov



Gene therapy - Wikipedia en.wikipedia.org



CRISPR-Cas9 : Introduction and discovery youtube.com



CRISPR-Cas9: The Gene Editing Tool Changing the World labiotech.eu

References

1. Stratified, personalised or P4 medicine: a new direction for placing the patient at the centre of healthcare and health education (Technical report). Academy of Medical Sciences. May 2015. Archived from the original on 27 October 2016. Retrieved 6 January 2016.

2. "Many names for one concept or many concepts in one name?". PHG Foundation. Retrieved 6 January 2015.

3. Egnew TR (1 March 2009). "Suffering, meaning, and healing: challenges of contemporary medicine". Annals of Family Medicine. 7 (2): 170–5. doi:10.1370/afm.943. PMC 2653974. PMID 19273873.

4. "The Case for Personalized Medicine" (PDF). Personalized Medicine Coalition. 2014. Retrieved 6 January 2016.

5. Smith R (15 October 2012). "Stratified, personalised, or precision medicine". British Medical Journal. Retrieved 6 January 2016.

6. Lesko LJ (June 2007). "Personalized medicine: elusive dream or imminent reality?". Clinical Pharmacology and Therapeutics. 81 (6): 807–16. doi:10.1038/sj.clpt.6100204. PMID 17505496. S2CID 17860973.

7."GrandChallenges-EngineerBetterMedicines".www.engineeringchallenges.org.Retrieved 2020-08-03.